"Student Engagement" at Palomar College

Overview of the Community College Survey of Student Engagement

Student Engagement

"The amount of time and energy students invest in meaningful educational practices."

Community College Survey of Student Engagement, 2004 Institutional Report

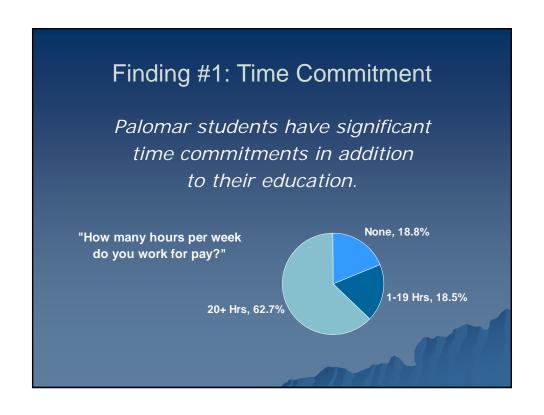
Why Measure Student Engagement?

- ◆ In general...
 - Student engagement is related to student persistence and achievement of educational goals.
 - First-time student persistence 59%
- Palomar measured because...
 - Strategic Plan / Annual Implementation Plan
 - Measurement of student engagement included in the Strategic Plan Evaluation Model

How Did We Measure Student Engagement?

- ◆ Tool: Community College Survey of Student Engagement (CCSSE)
- Administered Nationwide
 - 152 Colleges
 - 92,000 students
- Administered Palomar
 - 69 credit classes
 - 985 students

PRELIMINARY Findings



Finding #2: Student Goals

Part-time students goals vary.

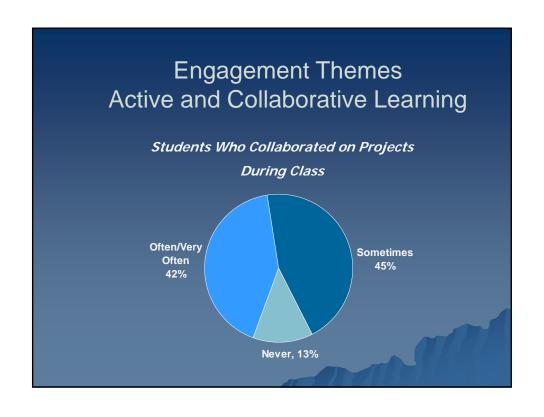
Full-time students have a common goal: Transfer

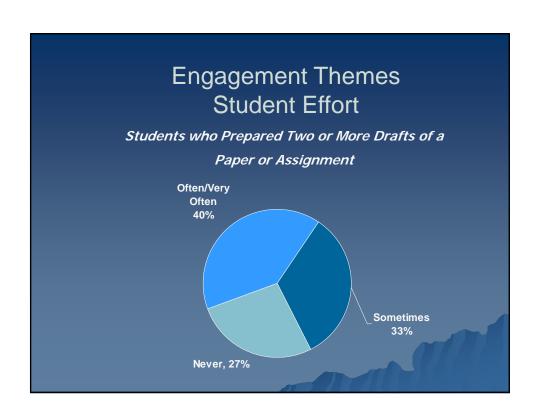
Which of the following are your reasons for attending this college?

Goal	Part-time	Full-time
Transfer to a 4 year	65%	91%
Obtain an Associates degree	66%	66%
Complete a certificate program	49%	37%
Obtain or update job related skills	66%	54%
Change careers	41%	33%
Self-improvement/personal enjoyment	74%	73%

Student Engagement Themes

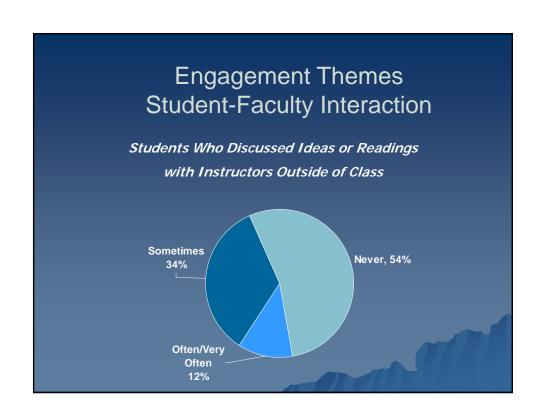
- ◆ Active and Collaborative Learning
- ◆ Student Effort
- Academic Challenge
- Student-Faculty Interaction
- Support for Learners

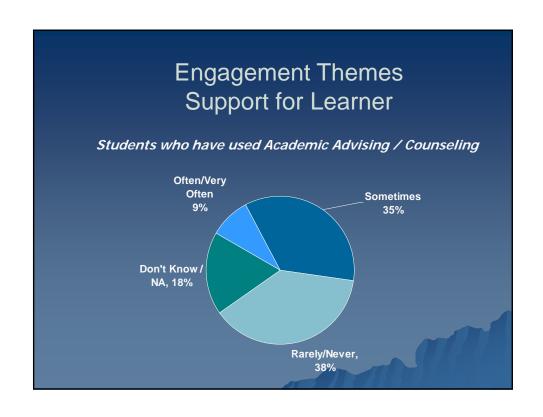




Engagement Themes Academic Challenge

- ◆ 25% of FT students reported reading four or fewer assigned textbooks, readings, books or book-length packs
- ♦ 28% of FT students reported writing four or fewer papers of any length





Finding #3: Experienced and Full-time Students

Palomar students who have completed 30+ units are more engaged than Palomar students who have completed less than 30 units. Further, they show similar levels of engagement as students who have completed 30+ units at other colleges.

Note, full-time status drives some of this difference.

Theme	0-29 units	30+ units
Active and Collaborative Learning	43.3	54.3
Student Effort	40.6	51.2
Academic Challenge	41.5	53.7
Student Faculty Interaction	41.8	53.6
Support for Learners	45.2	50.4

Finding #4: First Year (0-29 units) and Part-time Students

In general, the level of engagement of Palomar students who have completed 0-29 units and are part-time is lower than other student groups.

Finding #6: Student Satisfaction

In general, students rate their overall experience with Palomar positively.

- Almost all (97%) students surveyed would recommend Palomar to a family member or friend
- Most students (88%) indicated that their entire educational experience at Palomar has been either "Good" or "Excellent."

Disseminating the Results

- Reviewed results with the following groups:
 - Instructional Planning Council
 - Student Services Planning Council
 - Counselors
- Planning to review results with the following groups:
 - Faculty Senate
 - Strategic Planning Strategic Plan 2008
- Reviewing and making comparisons with caution!

Summary

- ◆ Baseline for Strategic Plan Evaluation
- Confirmed our expectations
 - Our students are working students
 - Significant number of our students spend five hours or less preparing for class
 - First-time students / part-time students less engaged than our more experienced / full-time students
- Student Effort theme is an area to examine

Summary

- ◆ Annual Implementation Plan
 - Provide more detailed information for those working on Persistence/Completion/Transfer goal
 - Identify areas that we may be able to influence and impact student persistence
- First-year experience (NCHEA project)
- Mentor Project John Woods

Summary

- ♦ Palomar's *role*
- ♦ Palomar's challenge
- ♦ What this means...