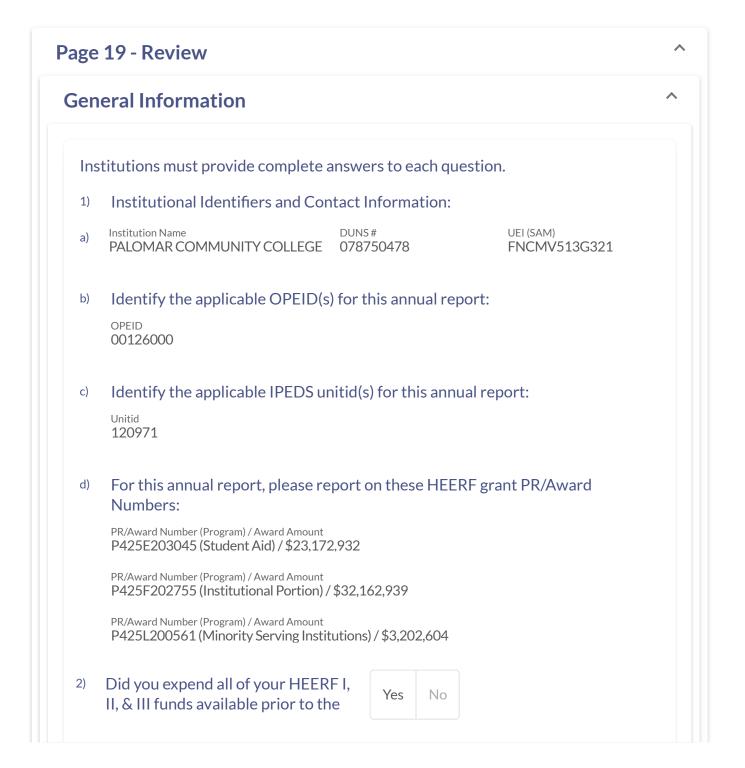


ESF / ESF Reporting / HEER - 078750478 - Year Three - Page 19 - Review

HEER In Progress

Recipient Reporting Data Collection - Year Three

Last Modified: rmiller1@palomar.edu - 3/23/2023, 11:41:28 AM



end of the reporting period, making

this your final annual report? If your institution did not expend all available HEERF grant funds by the end of the reporting period, and will not have any HEERF expenditures to report after the current reporting period, please respond "YES" indicating that this will be your final annual report.

Websites

^

- 3) Reporting on institution websites:
 - a) HEERF quarterly reporting webpage URL:

Quarterly Reporting URL https://www.palomar.edu/fiscalservices/financial-reports/cares-heerf-reporting-informatio

b) Student and Institutional Portion Reporting: Provide all active website URLs posted by your campus, or by the institution on behalf of your campus(es), as required by the public posting requirement from the May 13, 2021 notice in the Federal Register² for the student and institutional portion including any active URLs that provide archived information.³

Student and Institutional Portion URL https://www.palomar.edu/fa/cares-heerf-reporting-information-student-portion/

³Include active landing/portal page(s) for quarterly reporting webpage(s). In addition, report any active quarterly reporting webpage(s) not referenced or linked from landing or portal pages including those that were published prior to quarterly reporting guidance

(https://www2.ed.gov/about/offices/list/ope/heerfquarterlyreport2022.pdf)

How Aid Helped



- 4) How has HEERF helped your institution and your students?
 - a) HEERF enabled my institution to continue offering planned programs (i.e., programs of study listed in our course catalog) that were at risk of discontinuation due to pandemic-related factors

Strongly disagree	Disagree	Neutral	Agree	Strongly agree	N/A	Unable to Determine
-------------------	----------	---------	-------	----------------	-----	---------------------

²See https://www.federalregister.gov/d/2021-10196

b) HEERF enabled my institution to keep student net prices similar to prepandemic levels

Strongly disagree Disagree Neutral Agree Strongly agree N/A Unable to Determine

Net price refers to costs covered by students and their families and is calculated by adding tuition, fees, books, supplies, and living costs and subtracting grant and/or scholarship aid (e.g., Pell grants, school-based grants, merit scholarships)

c) HEERF enabled my institution to keep students enrolled by providing them with electronic devices and Internet access

Strongly disagree	Disagree	Neutral	Agree	Strongly agree	N/A	Unable to Determine
-------------------	----------	---------	-------	----------------	-----	---------------------

d) HEERF enabled my institution to keep students enrolled who were at risk of dropping out due to pandemic-related factors by providing direct financial support to students

	Strongly disagree	Disagree	Neutral	Agree	Strongly agree	N/A	Unable to Determine
--	-------------------	----------	---------	-------	----------------	-----	---------------------

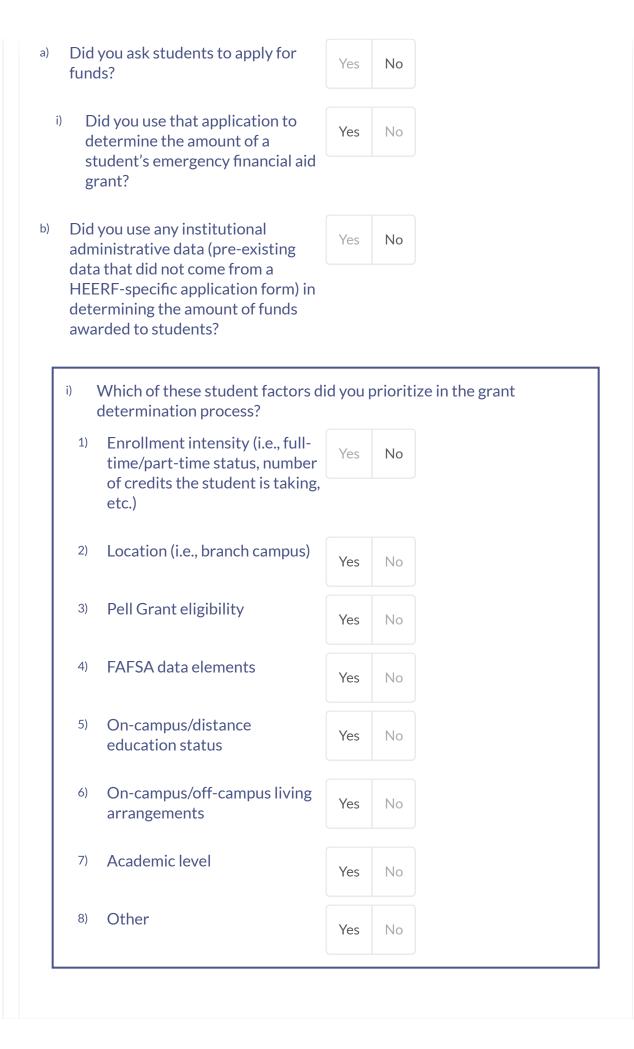
e) HEERF enabled my institution to keep faculty, staff, employees, and contractors at full salary levels who were at risk of unemployment due to pandemic-related factors

f) HEERF enabled my institution to purchase COVID tests, health screening, and the healthcare needed to help students and faculty

Strongly disagree	Disagree	Neutral	Agree	Strongly agree	N/A	Unable to Determine	
-------------------	----------	---------	-------	----------------	-----	---------------------	--

Aid Determination

5) How did your institution determine which students received emergency financial aid grants to students and how much each student would receive? Please indicate if any of the following strategies were used at least once during the reporting period



c) Did your institution use a specific methodology to calculate award amounts that is captured in a flowchart, set of equations, a formula, or other documentation?

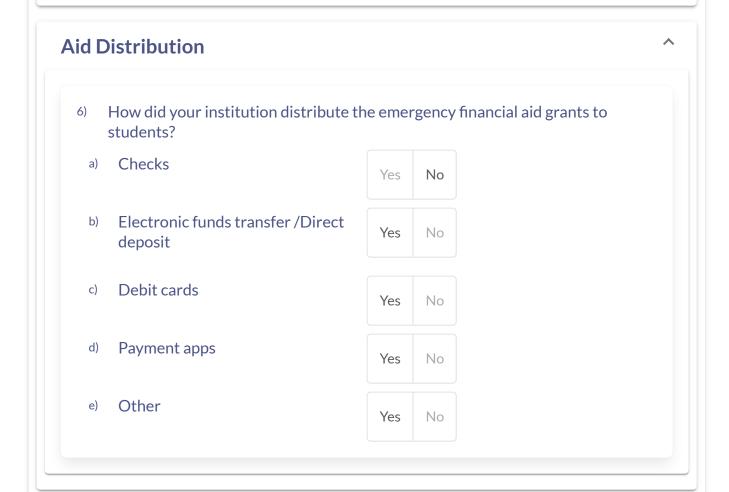
Emergency Grants - Guidance

Yes No

Upload PDF/MS Word document instructions, directions, or guidance. Include screenshots of relevant websites

The grantee has uploaded 1 file(s) in response to this question.

File Name	Size	Last Modified
heerf funding_how-much-will-i-get-	169.1	3/21/2023, 11:02:47
palomar.pdf	KB	AM



7) Did your institution provide any instructions, directions, or guidance to students (e.g., FAQs) about the emergency financial aid grants upon disbursement?

Yes	No

Upload PDF/MS Word document instructions, directions, or guidance. Include screenshots of relevant websites

The grantee has uploaded 1 file(s) in response to this question.

File Name	Size	Last Modified	
covid-19 grants palomar college financial aid office.pdf	587.6 KB	3/21/2023, 11:03:19 AM	

Emergency Grants - Counts, Student, and Institution Funds

- ^
- What percentage of students received emergency grants and how much did students receive in emergency grants by fund type and student type?

 Note: Institutions must provide complete answers to each question.
- a) Complete the following table:

When IPEDS definitions apply (categories labeled with "(IPEDS categories)" in the form), use the same category for each student that is used to report to IPEDS. For the second and third annual HEERF reports (reporting on calendar years 2021 and 2022 in early 2022 and early 2023 respectively), if a student is not reported to IPEDS, for example because they are not enrolled for credit in courses that could lead to an award, then report that student under "Students not categorized in IPEDS." In the fourth, and fifth annual HEERF reports "Students not categorized in IPEDS" will no longer be an option in the form and institutions will need to track all of their students (regardless of if they would be included in IPEDS enrollment counts) and categorize them using the IPEDS classification methodology

Emergency Financial Aid Grants Awarded to Students: Report only disbursements related to Emergency Financial Aid Grants including using those grants to satisfy outstanding accounts. Any disbursements unrelated to Emergency Financial Aid Grants should not be included in the reported expenditures

Number of Students

How many students were enrolled? (unduplicated count for the reporting period)

Number of Undergraduate₆ full-time₈ Pell grant recipients₉

Number o 4,821	of Undergraduate ₆ full-time ₈ Non-Pell grant recipients ₁₀
Number o	of Undergraduate ₆ part-time Pell grant recipients
Number o 19,204	of Undergraduate ₆ part-time Non-Pell grant recipients
Number o	of Graduate full-time recipients
Number o	of Graduate part-time recipients
Number o	of Other ₇ recipients
Total num 28,834	ber of Students
How ma	of HEERF Student Recipients – Emergency Grants to Students (unduplicated) any students received HEERF emergency financial aid grants? licated across all HEERF sections)
Number o	of Undergraduate ₆ full-time ₈ Pell grant recipients ₉
Number o	of Undergraduate ₆ full-time ₈ Non-Pell grant recipients ₁₀
Number o	of Undergraduate ₆ part-time Pell grant recipients

Number of Undergraduate 6 part-time Non-Pell grant recipients 1,467 Number of Graduate full-time recipients 0 Number of Graduate part-time recipients 0 Number of Other₇ recipients 0 **Total number of Students** 4,538 HEERF (a)(1) Student Aid Portion Amount Disbursed What was the amount disbursed directly to students as Emergency Financial Aid Grants? Amount disbursed to Undergraduate full-time Pell grant recipients \$2,047,306.00 Amount disbursed to Undergraduate full-time Non-Pell grant recipients 10 \$2,013,250.00 Amount disbursed to Undergraduate 6 part-time Pell grant recipients \$1,641,500.00 Amount disbursed to 6 part-time Non-Pell grant recipients \$2,013,750.00 Amount disbursed to Graduate full-time recipients

\$ 0.00
Amount disbursed to Graduate part-time recipients
\$ 0.00
Amount disbursed to Other ₇ recipients
\$0.00
Total amount disbursed to Students
\$7,715,806.00
HEERF (a)(1) Student Aid Portion Amount Disbursed What was the amount of Emergency Financial Aid Grants applied to satisfy student's outstanding account balance upon receiving affirmative written consent from students to do so? If funds were not used for this purpose, report \$0. Include only amounts that benefited students who directly received Emergency Financial Aid Grants.
Amount disbursed to Undergraduate ₆ full-time ₈ Pell grant recipients ₉ \$0.00
Amount disbursed to Undergraduate ₆ full-time ₈ Non-Pell grant recipients ₁₀ \$0.00
Amount disbursed to Undergraduate 6 part-time Pell grant recipients \$0.00
Amount disbursed to Undergraduate 6 part-time Non-Pell grant recipients \$0.00
Amount disbursed to Graduate full-time recipients \$0.00
Amount disbursed to Graduate part-time recipients

\$ (0.00
To	otal amount disbursed to Students
\$(0.00
	HEERF (a)(1) Institutional Portion Amount Disbursed What was the amount disbursed directly to students as Emergency Financial Aid Grants?
	mount disbursed to Undergraduate ₆ full-time ₈ Pell grant recipients ₉ 202,495.00
	mount disbursed to Undergraduate ₆ full-time ₈ Non-Pell grant recipients ₁₀
	mount disbursed to Undergraduate ₆ part-time Pell grant recipients 184,235.00
	mount disbursed to Undergraduate ₆ part-time Non-Pell grant recipients 193,445.00
	mount disbursed to Graduate full-time recipients
	mount disbursed to Graduate part-time recipients 0.00
	mount disbursed to Other ₇ recipients 0.00

HEERF (a)(1) Institutional Portion Amount Disbursed

What was the amount of Emergency Financial Aid Grants applied to satisfy student's outstanding account balances upon receiving affirmative written consent from students to do so? If funds were not used for this purpose, report \$0. Include only amounts that benefited students who directly received Emergency Financial Aid Grants.

If funds were used to discharge account balances as lost revenue using institutional funds without affirmative written consent, do not report here, report in 9b as unpaid student accounts receivable or other student account debts.

Amount disbursed to Undergraduate₆ full-time₈ Pell grant recipients₉ \$0.00

Amount disbursed to $Undergraduate_6$ full-time₈ Non-Pell grant recipients₁₀ \$0.00

Amount disbursed to Undergraduate₆ part-time Pell grant recipients \$0.00

Amount disbursed to Undergraduate₆ part-time Non-Pell grant recipients \$0.00

Amount disbursed to Graduate full-time recipients

\$0.00

Amount disbursed to Graduate part-time recipients

\$0.00

Amount disbursed to Other₇ recipients

\$0.00

Total amount disbursed to Students

\$0.00

⁶For students in both undergraduate and graduate categories, classify as a graduate student.

⁷Students that are not considered undergraduate or graduate students, for example, non-credit students.

⁸For students who had multiple enrollment intensities, classify as full-time.

⁹Designate the student as a Pell grant recipient if the student was a Pell grant recipient at any time within the applicable reporting period.

¹⁰Includes non-FAFSA filers.

Emergency Grants - (a)(2), (a)(3), and (a)(4) Funds



a) Complete the following table:

When IPEDS definitions apply (categories labeled with "(IPEDS categories)" in the form), use the same category for each student that is used to report to IPEDS. For the second and third annual HEERF reports (reporting on calendar years 2021 and 2022 in early 2022 and early 2023 respectively), if a student is not reported to IPEDS, for example because they are not enrolled for credit in courses that could lead to an award, then report that student under "Students not categorized in IPEDS." In the fourth, and fifth annual HEERF reports "Students not categorized in IPEDS" will no longer be an option in the form and institutions will need to track all of their students (regardless of if they would be included in IPEDS enrollment counts) and categorize them using the IPEDS classification methodology

Emergency Financial Aid Grants Awarded to Students: Report only disbursements related to Emergency Financial Aid Grants including using those grants to satisfy outstanding accounts. Any disbursements unrelated to Emergency Financial Aid Grants should not be included in the reported expenditures

HEERF (a)(2) Amount Disbursed (HBCUs, TCCUs, MSIs, and SIP)

What was the amount disbursed directly to students as Emergency Financial Aid Grants?

If funds were not used for this purpose, report \$0.

Amount disbursed to Undergraduate 6 full-time 8 Pell grant recipients 9

\$0.00

Amount disbursed to $Undergraduate_6$ full-time $_8$ Non-Pell grant recipients $_{10}$

\$0.00

Amount disbursed to Undergraduate 6 part-time Pell grant recipients

\$ 0.00
Amount disbursed to Undergraduate ₆ part-time Non-Pell grant recipients \$0.00
Amount disbursed to Graduate full-time recipients
\$0.00
Amount disbursed to Graduate part-time recipients
\$0.00
Amount disbursed to Other ₇ recipients
\$ 0.00
Total amount disbursed to Students
\$0.00
HEERF (a)(2) Amount Disbursed (HBCUs, TCCUs, MSIs, and SIP) What was the amount of Emergency Financial Aid Grants applied to satisfy student's outstanding account balances upon receiving affirmative written consent from students to do so? If funds were not used for this purpose, report \$0. Include only amounts that benefited students who directly received Emergency Financial Aid Grants.
If funds were used to discharge account balances as lost revenue using institutional funds without affirmative written consent, do not report here, report in 9b as unpaid student accounts receivable or other student account debts.
Amount disbursed to Undergraduate ₆ full-time ₈ Pell grant recipients ₉ \$0.00
Amount disbursed to Undergraduate ₆ full-time ₈ Non-Pell grant recipients ₁₀ \$0.00
Amount disbursed to Undergraduate part-time Pell grant recipients \$0.00

Amount disbursed to Undergraduate₆ part-time Non-Pell grant recipients \$0.00

Amount disbursed to Graduate full-time recipients

\$0.00

Amount disbursed to Graduate part-time recipients

\$0.00

Amount disbursed to Other₇ recipients

\$0.00

Total amount disbursed to Students

\$0.00

 6 For students in both undergraduate and graduate categories, classify as a graduate student.

⁷Students that are not considered undergraduate or graduate students, for example, non-credit students.

 $^8 \mbox{For students}$ who had multiple enrollment intensities, classify as full-time.

⁹Designate the student as a Pell grant recipient if the student was a Pell grant recipient at any time within the applicable reporting period.

¹⁰Includes non-FAFSA filers.

¹³Do NOT include funds from the Institutional Resilience and Expanded Postsecondary Opportunity (IREPO) funds as part of this annual performance report.

Emergency Grants - Min/Max, Calculated Totals, and Averages



- What percentage of students received emergency grants and how much did students receive in emergency grants by fund type and student type?

 Note: Institutions must provide complete answers to each question.
- a) Complete the following table:

When IPEDS definitions apply (categories labeled with "(IPEDS categories)" in the form), use the same category for each student that is used to report to IPEDS. For the second and third annual HEERF reports (reporting on calendar years 2021 and 2022 in early 2022 and early 2023 respectively), if a student is not

reported to IPEDS, for example because they are not enrolled for credit in courses that could lead to an award, then report that student under "Students not categorized in IPEDS." In the third, fourth, and fifth annual HEERF reports "Students not categorized in IPEDS" will no longer be an option in the form and institutions will need to track all of their students (regardless of if they would be included in IPEDS

enrollment counts) and categorize them using the IPEDS classification methodology

Emergency Financial Aid Grants Awarded to Students: Report only disbursements related to

Emergency Financial Aid Grants including using those grants to satisfy outstanding accounts.

Any disbursements unrelated to Emergency Financial Aid Grants should not be included in the reported expenditures

Minimum and maximum award

Minimum (non-zero amount) combined (combined across HEERF funds) amount awarded to any one student who received any HEERF funds.

Amount disbursed to Undergraduate₆ full-time₈ Pell grant recipients₉

\$500.00

Amount disbursed to Undergraduate $_6$ full-time $_8$ Non-Pell grant recipients $_{10}$

\$500.00

Amount disbursed to Undergraduate 6 part-time Pell grant recipients

\$500.00

Amount disbursed to Undergraduate₆ part-time Non-Pell grant recipients

\$500.00

Amount disbursed to Graduate full-time recipients

\$0.00

Amount disbursed to Graduate part-time recipients

\$0.00

Amount disbursed to Other₇ recipients

\$0.00

Overall Minimum

\$500.00

Maximum combined (combined across HEERF funds) amount awarded to any one student who received any HEERF funds. Amount disbursed to Undergraduate 6 full-time 8 Pell grant recipients 9 \$3,500.00 Amount disbursed to Undergraduate 6 full-time 8 Non-Pell grant recipients 10 \$3,500.00 Amount disbursed to Undergraduate 6 part-time Pell grant recipients \$3,250.00 Amount disbursed to Undergraduate₆ part-time Non-Pell grant recipients \$3,500.00 Amount disbursed to Graduate full-time recipients \$0.00 Amount disbursed to Graduate part-time recipients \$0.00 Amount disbursed to Other₇ recipients \$0.00 **Overall Maximum** \$3,500.00 **HEERF Amount of Grants Disbursed** What was the amount of grants disbursed to students through all HEERF funds? Amount disbursed to Undergraduate 6 full-time 8 Pell grant recipients 9 \$2,249,801.00

Minimum and maximum award

Amount disbursed to Undergraduate₆ full-time₈ Non-Pell grant recipients₁₀ \$2,152,676.00 Amount disbursed to Undergraduate 6 part-time Pell grant recipients \$1,825,735.00 Amount disbursed to Undergraduate part-time Non-Pell grant recipients \$2,207,195.00 Amount disbursed to Graduate full-time recipients \$0.00 Amount disbursed to Graduate part-time recipients \$0.00 Amount disbursed to Other₇ recipients \$0.00 Total amount disbursed to Students \$8,435,407.00 Average HEERF Amount Awarded Among students who received HEERF emergency financial aid grants, what was the average award amount per student? Amount disbursed to Undergraduate₆ full-time₈ Pell grant recipients₉ \$2,252.05 Amount disbursed to Undergraduate 6 full-time 8 Non-Pell grant recipients 10 \$2,135.59 Amount disbursed to Undergraduate 6 part-time Pell grant recipients \$1,715.92

\$1.504.56 Amount disbursed to Graduate full-time recipients Amount disbursed to Graduate part-time recipients Amount disbursed to Other₇ recipients Total amount disbursed to Students \$1,858.84 ⁶For students in both undergraduate and graduate categories, classify as a graduate student. ⁷Students that are not considered undergraduate or graduate students, for example, non-credit students. ⁸For students who had multiple enrollment intensities, classify as full-time. ⁹Designate the student as a Pell grant recipient if the student was a Pell grant recipient at any time within the applicable reporting period. ¹⁰Includes non-FAFSA filers.

Amount disbursed to Undergraduate 6 part-time Non-Pell grant recipients

Emergency Grants - Title IV

- 8) What percentage of students received emergency grants and how much did students receive in emergency grants by fund type and student type?

 Note: Institutions must provide complete answers to each question.
 - b) Among the students enrolled in your institution, how many were NOT Title IV eligible throughout their enrollment during the reporting period?

 Enrolled Students Not Eligible 17,610

Based on the Department's Final Regulations issued on May 14, 2021 (86 FR 26608, available at https://www.federalregister.gov/d/2021-10190), students are not required to be eligible for Title IV student

financial aid in order to receive HEERF emergency financial aid grants. Title IV eligibility for this question is based on the number of students for whom the institution has received an Institutional Student Information Record (ISIR) plus the number of students who completed any alternative form developed by the institution. In reporting these data, students should be classified as Title IV eligible if they were determined to be Title IV eligible at any point during the reporting period.

- The percentage of students enrolled in your institution who were NOT Title IV eligible throughout their enrollment during the reporting period is Percentage of Enrolled Students Not Eligible 61.07%
- c) Among students who received emergency financial aid grants, how many were NOT Title IV eligible throughout their enrollment during the reporting period?

 Students Not Eligible Who Received Grants
 1,201
 - The percentage of students who received emergency financial aid grants who were not Title IV eligible throughout their enrollment during the reporting period is

Percentage of Students Not Eligible Who Received Grants 26.47%

Emergency Grants - Race/Ethnicity

- What percentage of students received emergency grants and how much did students receive in emergency grants by fund type and student type?

 Note: Institutions must provide complete answers to each question.
- d) What number of students were enrolled, what number received emergency grants, and how much grant aid did the students receive by IPEDS race/ethnicity categories?

American Indian or Alaska Native

Enrolled student count (unduplicated)

171

Number of students who received at least one Emergency Financial Aid Grant (unduplicated)

21

What was the total amount of Emergency Financial Aid Grants disbursed to students through all HEERF funds?
\$ 33,750.00
Average HEERF Amount Awarded
\$1,607.14
Asian
Enrolled student count (unduplicated) 2,004
Number of students who received at least one Emergency Financial Aid Grant (unduplicated)
267
What was the total amount of Emergency Financial Aid Grants disbursed to students through all HEERF funds?
\$ 462,250.00
Average HEERF Amount Awarded
\$1,731.27
Black or African American
Enrolled student count (unduplicated)
839
Number of students who received at least one Emergency Financial Aid Grant (unduplicated)
175

What was the total amount of Emergency Financial Aid Grants disbursed to students through all HEERF funds?
\$ 302,250.00
Average HEERF Amount Awarded
\$1,727.14
Hispanic/Latino
Enrolled student count (unduplicated)
13,063
Number of students who received at least one Emergency Financial Aid Grant (unduplicated)
2,539
What was the total amount of Emergency Financial Aid Grants disbursed to students through all HEERF funds?
\$4,286,250.00
Average HEERF Amount Awarded
\$1,688.16
Native Hawaiian or Other Pacific Islander
Enrolled student count (unduplicated)
109
Number of students who received at least one Emergency Financial Aid Grant (unduplicated)
22

What was the total amount of Emergency Financial Aid Grants disbursed to students through all HEERF funds?
\$ 32,806.00
Average HEERF Amount Awarded
\$1,491.18
White
Enrolled student count (unduplicated)
9,427
Number of students who received at least one Emergency Financial Aid Grant (unduplicated)
1,112
What was the total amount of Emergency Financial Aid Grants disbursed to students through all HEERF funds?
\$ 1,902,250.00
Average HEERF Amount Awarded
\$1,710.66
Two or more races
Enrolled student count (unduplicated)
1,797
Number of students who received at least one Emergency Financial Aid Grant (unduplicated)
276

What was the total amount of Emergency Financial Aid Grants disbursed to students through all HEERF funds?
\$ 496,250.00
Average HEERF Amount Awarded
\$1,798.01
Race/ethnicity unknown
Enrolled student count (unduplicated)
385
Number of students who received at least one Emergency Financial Aid Grant (unduplicated)
60
What was the total amount of Emergency Financial Aid Grants disbursed to students through all HEERF funds?
\$ 101,750.00
Average HEERF Amount Awarded
\$1,695.83
Nonresident alien
Enrolled student count (unduplicated)
144
Number of students who received at least one Emergency Financial Aid Grant (unduplicated)
39

What was the total amount of Emergency Financial Aid Grants disbursed to students through all HEERF funds? \$69,750.00 Average HEERF Amount Awarded \$1.788.46 Students not categorized in IPEDS Enrolled student count (unduplicated)

895

Number of students who received at least one Emergency Financial Aid Grant (unduplicated)

71

What was the total amount of Emergency Financial Aid Grants disbursed to students through all HEERF funds?

\$63,000.00

Average HEERF Amount Awarded

\$887.32

Emergency Grants - Gender and Age

- What percentage of students received emergency grants and how much did students receive in emergency grants by fund type and student type? **Note:** Institutions must provide complete answers to each question.
- What number of students were enrolled, what number received emergency grants, and how much grant aid did the students receive by IPEDS gender categories?

nrolled student count (unduplicated)	
4,443	
lumber of students who received at least one Emergency Financial Aid	l Grant
unduplicated)	
,745	
Vhat was the total amount of grants disbursed to students through all	HEERF
unds?	
3,020,210.00	
verage HEERF Amount Awarded	
1,730.78	
Vomen	
nrolled student count (unduplicated)	
nrolled student count (unduplicated) 3,496	
3,496 Iumber of students who received at least one Emergency Financial Aid	l Grant
3,496	l Grant
3,496 Iumber of students who received at least one Emergency Financial Aid	l Grant
3,496 Iumber of students who received at least one Emergency Financial Aid unduplicated)	
3,496 Iumber of students who received at least one Emergency Financial Aid unduplicated) ,766	
3,496 Iumber of students who received at least one Emergency Financial Aid unduplicated) ,766 What was the total amount of grants disbursed to students through all	
Jumber of students who received at least one Emergency Financial Aid unduplicated) 766 What was the total amount of grants disbursed to students through all unds?	
Jumber of students who received at least one Emergency Financial Aid unduplicated) 766 What was the total amount of grants disbursed to students through all unds?	
Jumber of students who received at least one Emergency Financial Aid unduplicated) ,766 Vhat was the total amount of grants disbursed to students through all unds? 4,669,096.00	

Enrolled student count (unduplicated)

895

Number of students who received at least one Emergency Financial Aid Grant (unduplicated)

71

What was the total amount of grants disbursed to students through all HEERF funds?

\$63,000.00

Average HEERF Amount Awarded

\$887.32

f) What number of students were enrolled, what number received emergency grants and how much grant aid did the students receive by IPEDS age categories?

Institutions should follow IPEDS Fall enrollment guidelines (https://nces.ed.gov/ipeds/use-the-data/survey-components/8/fall-enrollment) for when to capture a student's age. For example, institutions operating on a traditional academic year calendar (semester, trimester, quarter, or 4-1-4) report Fall enrollment as of the institution's official fall reporting date or October 15. Institutions operating on a calendar that differs by program or that enrolls students on a continuous basis (referred to as program reporters) report Fall enrollment as students enrolled any time during the period August 1 and October 31.

Ages 25 and older

Enrolled student count (unduplicated)

9,745

Number of students who received at least one Emergency Financial Aid Grant (unduplicated)

1,797

What was the total amount of grants disbursed to students through all HEERF funds?

\$2,818,750.00 Average HEERF Amount Awarded \$1,568.59 Ages 24 and younger Enrolled student count (unduplicated) 18,192 Number of students who received at least one Emergency Financial Aid Grant (unduplicated) 2,714 What was the total amount of grants disbursed to students through all HEERF funds? \$4,870,556.00 Average HEERF Amount Awarded \$1,794.60 Age not available in administrative records (e.g., IPEDS, FAFSA, etc.) Enrolled student count (unduplicated) 897 Number of students who received at least one Emergency Financial Aid Grant (unduplicated) 71 What was the total amount of grants disbursed to students through all HEERF funds? \$63,000.00

\$722,206.00

Explanatory Notes

Institutional Expenditures Institutional expenditures Provide the total amount of HEERF funds expended during the reporting period on each of the following categories: Providing additional Emergency Financial Aid Grants to students. Amount in (a)(1) institutional d... Amount in (a)(2) dollars, if appli... Amount in (a)(3) dollars, if appli... \$719,601.00 \$0.00 \$0.00 **Explanatory Notes** 1 Using Emergency Financial Aid Grants to cover student outstanding account balances for costs such as debt forgiveness, room, board, tuition, or fees. Amount in (a)(1) institutional d... Amount in (a)(2) dollars, if appli... Amount in (a)(3) dollars, if appli... \$0.00 \$0.00 \$0.00 **Explanatory Notes** 1 Indirect cost recovery/facilities and administrative costs charged on the grants. Amount in (a)(1) institutional d... Amount in (a)(2) dollars, if appli... Amount in (a)(3) dollars, if appli...

\$ 19,291.00

\$0.00

1

Covering the cost of providing additional technology hardware to students, such as laptops or tablets, or covering the added cost of technology fees.

Amount in (a)(1) institutional d... Amount in (a)(2) dollars, if appli... \$ 0.00

Amount in (a)(3) dollars, if appli... \$ 0.00

Explanatory Notes

Providing or subsidizing the costs of high-speed internet to students or faculty to transition to an online environment.

Amount in (a)(1) institutional d... \$3,500.00

Amount in (a)(2) dollars, if appli... \$0.00

Amount in (a)(3) dollars, if appli... \$0.00

1

11

1

11

Explanatory Notes

Subsidizing off-campus housing costs due to dormitory closures or decisions to limit housing to one student per room; subsidizing housing costs to reduce housing density; paying for hotels or other off-campus housing for students who need to be isolated; paying travel expenses for students who need to leave campus early due to coronavirus infections or campus interruptions.

Amount in (a)(1) institutional d... \$0.00

Amount in (a)(2) dollars, if appli... \$ 0.00

Amount in (a)(3) dollars, if appli... \$0.00

Explanatory Notes

Subsidizing food service to reduce density in eating facilities, to provide pre-packaged meals, or to add hours to food service operations to accommodate social distancing.

Amount in (a)(1) institutional d... \$136,000.00

Amount in (a)(2) dollars, if appli... \$ 0.00

Amount in (a)(3) dollars, if appli... \$0.00

Explanatory Notes

Costs related to operating additional class sections to enable social distancing, such as those for hiring more instructors and increasing campus hours of operations.

Amount in (a)(1) institutional d... \$5,338.00

Amount in (a)(2) dollars, if appli... \$ 0.00

Amount in (a)(3) dollars, if appli... \$ 0.00

Explanatory Notes

h

Construction, Renovation, and Real Property Projects.

The Consolidated Appropriations Act, 2022 (P.L. 117-103), signed into law by President Biden on March 15, 2022, expanded the allowable uses of funds for IHEs that received funds under the HEERF (a)(2) programs (ALN 84.425J; T84.425K; 84.425L; 84.425M). Specifically, IHEs that received HEERF (a)(2) grant funds now may expend them on the acquisition of real property, renovations, or construction related to preventing, preparing for, and responding to the coronavirus. Before commencing any renovations, construction, or real property projects supported by HEERF (a) (2) grant funds, grantees must receive approval for the project from the Department. Include in explanatory notes, title(s) of construction, renovation, and real property projects.

Amount in (a)(2) dollars, if applicable \$0.00

Purchasing, leasing, or renting additional instructional equipment and supplies (such as laboratory equipment or computers) to reduce the number of students sharing equipment or supplies during a single class period and to provide time for disinfection between uses.

Amount in (a)(1) institutional d... \$831,267.00

Amount in (a)(2) dollars, if appli... \$ 206,461.00

Amount in (a)(3) dollars, if appli... \$ 0.00

Explanatory Notes

h

Purchasing faculty and staff training in online instruction; or paying additional funds to staff who are providing training in addition to their regular job responsibilities.

Amount in (a)(1) institutional d... \$1,395.00

Amount in (a)(2) dollars, if appli... \$ 0.00

Amount in (a)(3) dollars, if appli... \$0.00

Explanatory Notes

11

Purchasing, leasing, or renting additional equipment or software to enable distance learning, or upgrading campus wi-fi access or extending open networks to parking lots or public spaces, etc.

Amount in (a)(1) institutional d... Amount in (a)(2) dollars, if appli... Amount in (a)(3) dollars, if appli... \$1,249,187.00 \$684.00 \$0.00

Explanatory Notes

Implementing evidence-based practices to monitor and suppress coronavirus in accordance with public health guidelines.

Include campus safety and operations activities here. To the extent that campus safety and operations were not evidence-based, describe those activities in the explanatory notes field.

Amount in (a)(1) institutional d... \$49,575.00 \$0.00 \$0.00 \$0.00 \$0.00

Conducting direct outreach to financial aid applicants about the opportunity to receive a financial aid adjustment due to the recent unemployment of a family member or independent student, or other circumstances, described in section 479A of the Higher Education Act of 1965.

11

11

Amount in (a)(1) institutional d... Amount in (a)(2) dollars, if appli... Amount in (a)(3) dollars, if appli... \$ 1,338.00 \$ 0.00 \$ 0.00

Replacing lost revenue from all sources.

Please see the Department's HEERF Lost Revenue FAQs (March 19, 2021) for more information regarding what may be appropriately included in an estimate of lost revenue.

Amount in (a)(1) institutional d... Amount in (a)(2) dollars, if appli... 4,935,177.00 447,395.00 50.00

Explanatory Notes 1 Other Uses of (a)(1) Institutional Portion funds. Amount in (a)(1) institutional d... \$1,558,269.00 **Explanatory Notes** Payroll Other uses of (a)(2) or (a)(3) funds, if applicable. Amount in (a)(2) dollars, if appli... Amount in (a)(3) dollars, if appli... \$235,751.00 \$0.00 **Explanatory Notes** Payroll 1 Annual Institutional Expenditures for each Program Amount in (a)(1) institutional d... Amount in (a)(2) dollars, if appli... Amount in (a)(3) dollars, if appli... \$10,212,853.00 \$609,582.00 \$0.00 **Total of Institutional Annual Expenditures** Amount in all institutional dollars \$10,822,435.00 **Lost Revenue** Estimate how much of the lost revenue reported above came from revenue lost from each of the following sources: These categories are the categories described in Question 3 of the HEERF Lost Revenue FAQs (March 19, 2021, available at https://www2.ed.gov/about/offices/list/ope/heerflostrevenuefaqs.pdf).

b)

Academic

Resources

Unpaid

student

accounts

Room and

board

Enrollment

declines,

including

Supported

research

Estimated Amount \$ 3,290,786.00

receivable or other student account debts (including tuition, fees, and institutional charges)

Estimated Amount

\$0.00

Estimated Amount \$ 0.00

reduced tuition, fees, and institutional charges Estimated Amount \$ 0.00 Estimated Amount \$ 0.00

Summer terms and camps

Estimated Amount \$ 0.00

Auxiliary services sources

Estimated Amount \$489,900.00

Cancelled ancillary events

Estimated Amount \$7,569.00

Disruption of food service

Estimated Amount \$ 0.00

Dormitory services

Estimated Amount \$ 0.00

Childcare services

Estimated Amount \$ 164,107.00

Use of facilities or venues, including external events such as weddings, receptions, or conferences (other than

facilities associated with sectarian instruction or religious worship)

Estimated Amount \$ 0.00

Bookstore revenue

Estimated Amount \$ 0.00

Parking revenue

Estimated Amount \$864,310.00

Lease revenue

Estimated Amount \$ 0.00

Royalties

Estimated Amount \$ 0.00

Other operating revenue

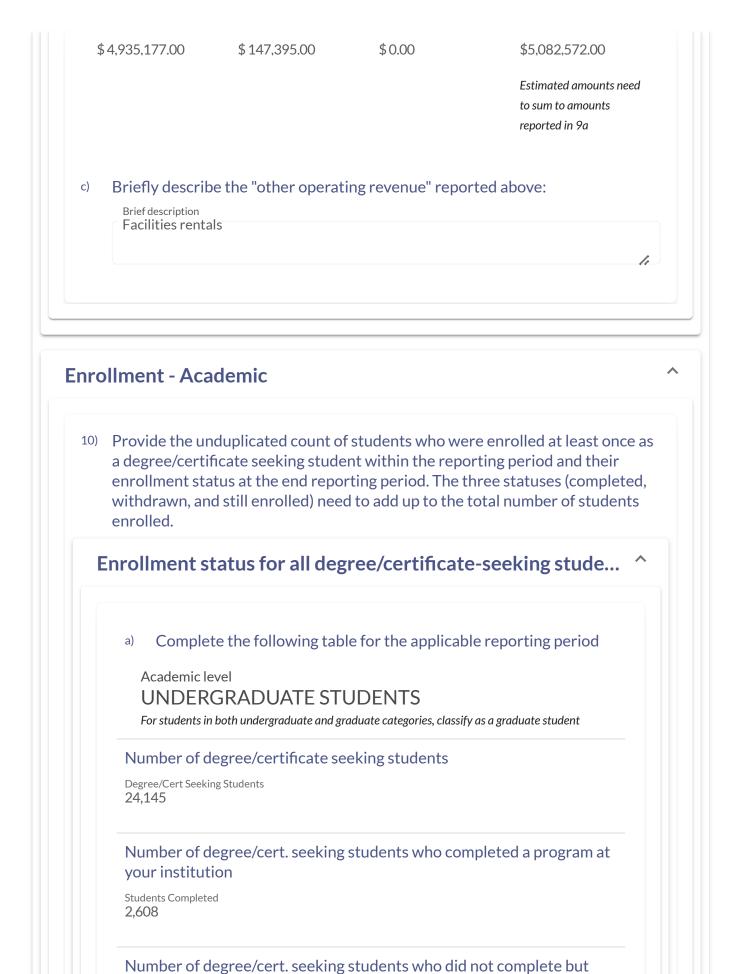
Estimated Amount \$ 265,900.00

Total (a)(1) lost revenue funds

Total (a)(2) lost revenue funds

Total (a)(3) lost revenue funds

TOTAL LOST REVENUE HEERF



were still enrolled at your institution

Number of degree/cert. seeking students who did not complete and withdrew from your institution

Students Withdrew 8,062

Academic level

GRADUATE STUDENTS

For students in both undergraduate and graduate categories, classify as a graduate student

Number of degree/certificate seeking students

Degree/Cert Seeking Students

0

Number of degree/cert. seeking students who completed a program at your institution

Students Completed

Number of degree/cert. seeking students who did not complete but were still enrolled at your institution

Students Did Not Complete 0

Number of degree/cert. seeking students who did not complete and withdrew from your institution

Students Withdrew

Pell grant status (undergraduates only)

PELL GRANT RECIPIENTS

Designate the student as a Pell grant recipient if the student was a Pell grant recipient at any time within the applicable reporting period

Number of degree/certificate seeking students

Degree/Cert Seeking Students 4.587

Number of degree/cert. seeking students who completed a program at your institution

Number of degree/cert. seeking students who did not complete but were still enrolled at your institution

Students Did Not Complete 3,104

Number of degree/cert. seeking students who did not complete and withdrew from your institution

Students Withdrew 978

Pell grant status (undergraduates only)

NON-PELL GRANT RECIPIENTS

Designate the student as a Pell grant recipient if the student was a Pell grant recipient at any time within the applicable reporting period

Number of degree/certificate seeking students

Degree/Cert Seeking Students 19,558

Number of degree/cert. seeking students who completed a program at your institution

Students Completed 2,103

Number of degree/cert. seeking students who did not complete but were still enrolled at your institution

Students Did Not Complete 10,371

Number of degree/cert. seeking students who did not complete and withdrew from your institution

Students Withdrew 7,084

Enrollment intensity

PART-TIME

For students who had multiple enrollment intensities, classify as full-time

Number of degree/certificate seeking students

Number of degree/certificate seeking students who completed a program at your institution

Students Completed 1,472

Number of degree/certificate seeking students who did not complete but were still enrolled at your institution (i.e., last enrollment record at the end of the reporting period is not a withdraw record)

Students Did Not Complete 8,839

Number of degree/certificate seeking students who did not complete and withdrew from your institution (i.e., no completion record and the last enrollment record at the end of the reporting period is a withdraw record)

Students Withdrew 7,166

Enrollment intensity

FULL-TIME

For students who had multiple enrollment intensities, classify as full-time

Number of degree/certificate seeking students

Degree/Cert Seeking Students 6,668

Number of degree/certificate seeking students who completed a program at your institution

Students Completed 1.136

Number of degree/certificate seeking students who did not complete but were still enrolled at your institution (i.e., last enrollment record at the end of the reporting period is not a withdraw record)

Students Did Not Complete 4,636

Number of degree/certificate seeking students who did not complete and withdrew from your institution (i.e., no completion record and the last enrollment record at the end of the reporting period is a withdraw record)

Enrollment - Race

10) Provide the unduplicated count of students who were enrolled at least once as a degree/certificate seeking student within the reporting period and their enrollment status at the end reporting period. The three statuses (completed, withdrawn, and still enrolled) need to add up to the total number of students enrolled.

Current reporting year

a) Complete the following table for the applicable reporting period

Race/ethnicity (IPEDS categories)

AMERICAN INDIAN OR ALASKA NATIVE

Degree/Cert Seeking Students 112

Students Completed

/

Students Did Not Complete

56

Students Withdrew

49

Race/ethnicity (IPEDS categories)

ASIAN

Degree/Cert Seeking Students

1,616

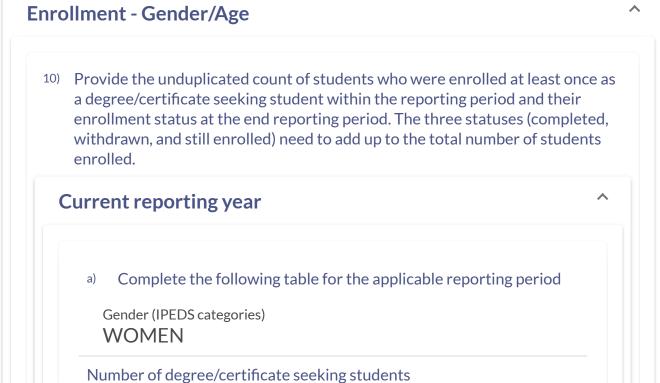
Students Completed 159 Students Did Not Complete 872 Students Withdrew 585 Race/ethnicity (IPEDS categories) **BLACK OR AFRICAN AMERICAN** Degree/Cert Seeking Students 743 Students Completed 80 Students Did Not Complete 376 Students Withdrew 287 Race/ethnicity (IPEDS categories) HISPANIC/LATINO Degree/Cert Seeking Students 11,285 Students Completed 1,125 Students Did Not Complete 6,553 Students Withdrew 3,607 Race/ethnicity (IPEDS categories) NATIVE HAWAIIAN OR OTHER PACIFIC ISLANDER Degree/Cert Seeking Students

Students Completed 10

Students Did Not Complete 53 Students Withdrew 36 Race/ethnicity (IPEDS categories) **WHITE** Degree/Cert Seeking Students 8,292 Students Completed 968 Students Did Not Complete 4,454 Students Withdrew 2,870 Race/ethnicity (IPEDS categories) TWO OR MORE RACES Degree/Cert Seeking Students 1,538 Students Completed 162 Students Did Not Complete 879 Students Withdrew 497 Race/ethnicity (IPEDS categories) RACE/ETHNICITY UNKNOWN Degree/Cert Seeking Students 319 Students Completed

54





Number of degree/certificate seeking students who completed a program at your institution

Students Completed 1,243

Number of degree/certificate seeking students who did not complete but were still enrolled at your institution (i.e., last enrollment record at the end of the reporting period is not a withdraw record)

Students Did Not Complete 6,284

Number of degree/certificate seeking students who did not complete and withdrew from your institution (i.e., no completion record and the last enrollment record at the end of the reporting period is a withdraw record)

Students Withdrew 3,892

Gender (IPEDS categories)

MEN

Number of degree/certificate seeking students

Degree/Cert Seeking Students 12,726

Number of degree/certificate seeking students who completed a program at your institution

Students Completed 1.365

Number of degree/certificate seeking students who did not complete but were still enrolled at your institution (i.e., last enrollment record at the end of the reporting period is not a withdraw record)

Students Did Not Complete 7,191

Number of degree/certificate seeking students who did not complete and withdrew from your institution (i.e., no completion record and the last enrollment record at the end of the reporting period is a withdraw record)

Age (IPEDS categories) AGES 25 AND OLDER

Number of degree/certificate seeking students

Degree/Cert Seeking Students 9,281

Number of degree/certificate seeking students who completed a program at your institution

Students Completed 1.190

Number of degree/certificate seeking students who did not complete but were still enrolled at your institution (i.e., last enrollment record at the end of the reporting period is not a withdraw record)

Students Did Not Complete 4,521

Number of degree/certificate seeking students who did not complete and withdrew from your institution (i.e., no completion record and the last enrollment record at the end of the reporting period is a withdraw record)

Students Withdrew 3,570

Age (IPEDS categories)

AGES 24 AND YOUNGER

Number of degree/certificate seeking students

Degree/Cert Seeking Students 14,863

Number of degree/certificate seeking students who completed a program at your institution

Students Completed 1,418

Number of degree/certificate seeking students who did not complete but were still enrolled at your institution (i.e., last enrollment record at the end of the reporting period is not a withdraw record) Number of degree/certificate seeking students who did not complete and withdrew from your institution (i.e., no completion record and the last enrollment record at the end of the reporting period is a withdraw record)

Students Withdrew 4,492

Age (IPEDS categories)

AGE NOT AVAILABLE IN ADMINISTRATIVE RECORDS (E.G., IPEDS, FAFSA, ETC.)

Number of degree/certificate seeking students

Degree/Cert Seeking Students

1

Number of degree/certificate seeking students who completed a program at your institution

Students Completed

Number of degree/certificate seeking students who did not complete but were still enrolled at your institution (i.e., last enrollment record at the end of the reporting period is not a withdraw record)

Students Did Not Complete

1

Number of degree/certificate seeking students who did not complete and withdrew from your institution (i.e., no completion record and the last enrollment record at the end of the reporting period is a withdraw record)

Students Withdrew

(

11) Provide the number of full-time equivalent (FTE) positions as of the listed reporting dates by IPEDS categories. (The number of FTE positions includes all staff regardless of whether the position is funded by Federal, State, local, or other funds—including instructional and non-instructional staff and contractors—and equals the sum of the number of full-time positions plus the full-time equivalent of the number of part-time positions).

Instructional Staff

An occupational category that is comprised of staff who are either: 1) Primarily Instruction or 2) Instruction combined with research and/or public service. The intent of the Instructional Staff category is to include all individuals whose primary occupation includes instruction at the institution.

Full-time equivalent (FTE) positions as of November 1, 2022

528.33

Non-Instructional Staff

Full-time equivalent (FTE) positions as of November 1, 2022

441.42

Accreditor Approval

- 12) Did your institution receive approval from your primary accreditor to offer distance education after the start of the national emergency?
- a) Did your institution receive temporary approval from your primary accreditor to offer distance education?



b) Did your institution receive permanent approval from your primary accreditor to offer distance education?



c) Provide the name of your institution's primary accreditor that provided temporary and/or permanent approval

d)	Are you accredited by an agency that does not have distance education	Yes	No	
	within its scope of recognition and therefore relied on COVID-19 flexibilities to offer distance education?			

Website Policies | API Documentation | Glossary | About the Data | Grantee Help | Data Download ED.gov